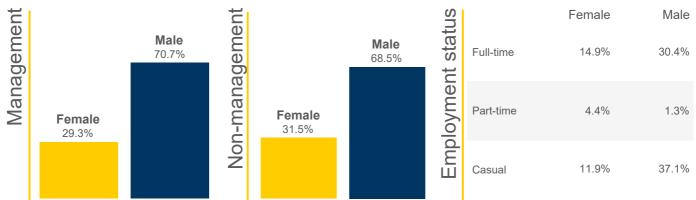
REPORTING OVERVIEW

Racing Victoria 22-23 388 employees

This Reporting Overview summarises your organisation's responses in the 2022 - 2023 Gender Equality Report, submitted in accordance with the Workplace Gender Equality Act 2012, against key areas where workplace gender inequality persists. The Gender Strategy Toolkit (<u>www.wgea.gov.au/tools/gender-strategy-toolkit</u>) provides comprehensive guidance to support organisations to take action on workplace gender equality.

ുട്ട് Workforce composition

Women are often underrepresented in leadership roles and overrepresented in lower-level roles.

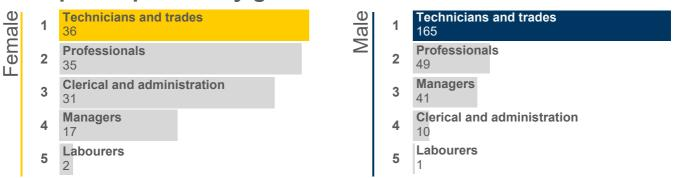


Employee growth* and promotion by gender

Racing Victoria 22-23 reported an overall growth in employee numbers for the reporting period.

Growth	Female managers	≽	-3	Male managers	*	3
	Female non-managers	*	10	Male non-managers	*	10
romotion	Female managers		4	Male managers		2
Pro	Female non-managers		5	Male non-manage	ers	3

Top occupations by gender



*Employee growth equals external appointments minus resignations

QUESTIONNAIRE OVERVIEW

Racing Victoria 22-23 388 employees

This section summarises your organisation's gender equality policies and practices. More than 80% of employers have policies and practices in recruitment, training and development and performance management, as primary areas where unconscious biases might occur.



Gender equality

Yes formal policy and/or strategy in place to support gender equality overall Yes formal policy or strategy in key performance indicators for managers relating to gender equality

Yes formal policy or strategy in recruitment Yes formal policy or strategy in promotions

Yes

analysis of payroll to determine if

there are any remuneration gaps

between women and men



No specific pay equity objectives included in your formal policy and/or formal strategy Yes formal policy and/or strategy on remuneration generally



Yes formal policy and/or strategy to support employees experiencing family or domestic violence



Yes formal policy and/or strategy on flexible working arrangements



Yes governing body for this organisation **No** formal selection policy and/or strategy for governing body members

* Some companies may not have a target for Board composition if the Board is currently gender balanced

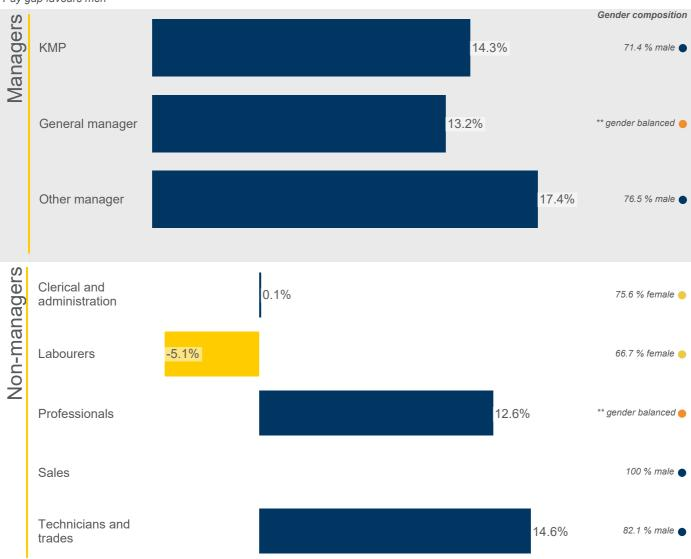
GENDER PAY GAP SUMMARY

Racing Victoria 22-23 388 employees

(S) Gender pay gap

The gender pay gap is a measure of how we value the contribution of men and women in the workforce. Men are twice as likely to be in the top earning bracket and women are 1.5 times more likely to be in the lowest.

Your gender pay gap* is calculated using the salary and remuneration data you provided. Percentages greater than 0% represent a pay gap in favour of men. Tools are available to help you understand and take action on drivers of your organisation's gender pay gap at www.wgea.gov.au/take-action.



Organisation-wide gender pay gap for total remuneration: **7.3%***. *Pay gap favours men*

* The gender pay gap excludes:

• salary data submitted voluntarily for your CEO, Head of Business(es), and Overseas Managers.

employees who did not receive any payment during the reporting period

• gender X, while the Workforces Gender Equality Agency establishes the baseline levels for this new data point.

For more information, visit <u>https://www.wgea.gov.au/the-gender-pay-gap</u>

** Gender balanced occupational groups is when no gender exceeds 60% of the headcount for the occupational group